Akulinina D.A. Zamanova G.F. Lapay V.V. Guide to Slide or How to Prepare for Online Speaking using Presentation Software

How to Present a Research Paper using PowerPoint?









10 minutes

Clear understandable terminology

Retelling (not reading)

General recommendations

- Introduction
- Methodology
- Objectives
- Results discussion and Conclusion
- Future recommendations

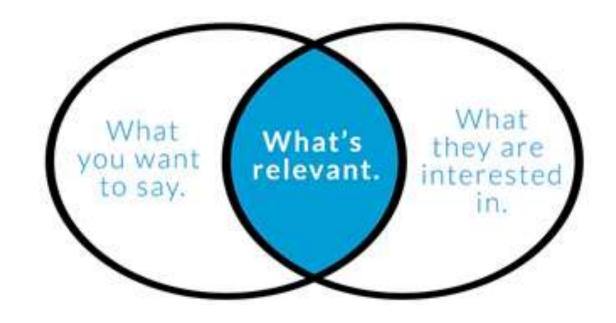
Content



- Catch the audience's attention
- Identify the topic
- Provide a brief overview



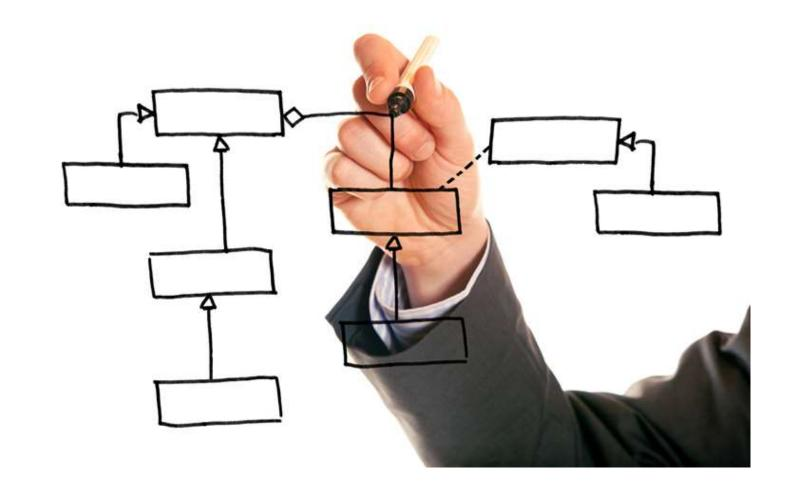
✓ Do not more than 3 slides on the introduction



✓ Focus on the relevant information

Methodology

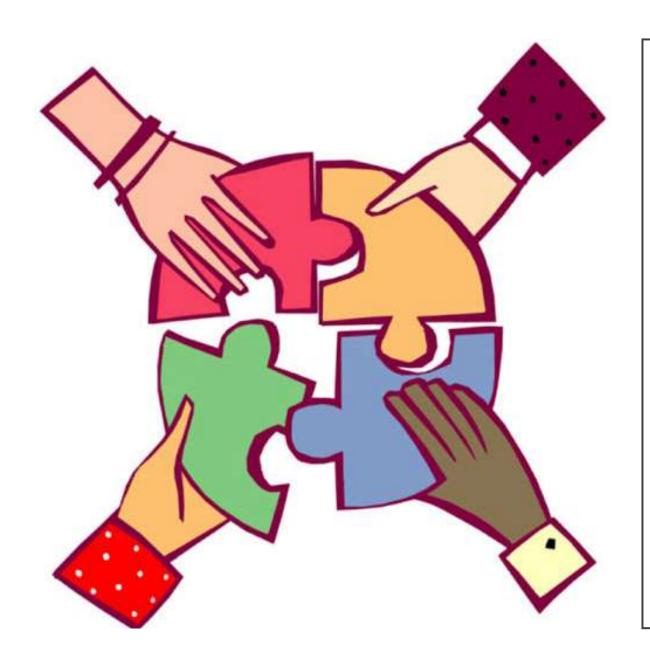
2 slides only











Conclusion a summary of the discussion

- Highlightsomething new in your results.
- Interpret your results in 2-3 points.
- Leave a lasting impression.





Online resources

- 1. Prezi
- 2. Canva
- 3. Google
- 4. PowerPoint






Use PowerPoint slides


- High price
- Much disk space




















- + Free
- + Simple use
- + Number of templates
- + Design







No standard templates





- + Free
- + Use online or offline
- + Collaborative work available

- Have a Gmail account
 - No templates
 - No support

Microsoft® PowerPoint

- + Universal availability
- + Popularity

- Very recognizable



tips for an awesome presentation

Use creativity



Example of stand templa.

- 1. It's bo g.
- 2. It's p
- 3. Its ur ginal.

CREATE YOUR OWN DESIGN

Let your * Creativity * Inches the second of the sec

Try different combinations

Acre colours





Playwith colours

CONTRAST

is your friend

good fonts

My name is Times New Roman and I am not original.



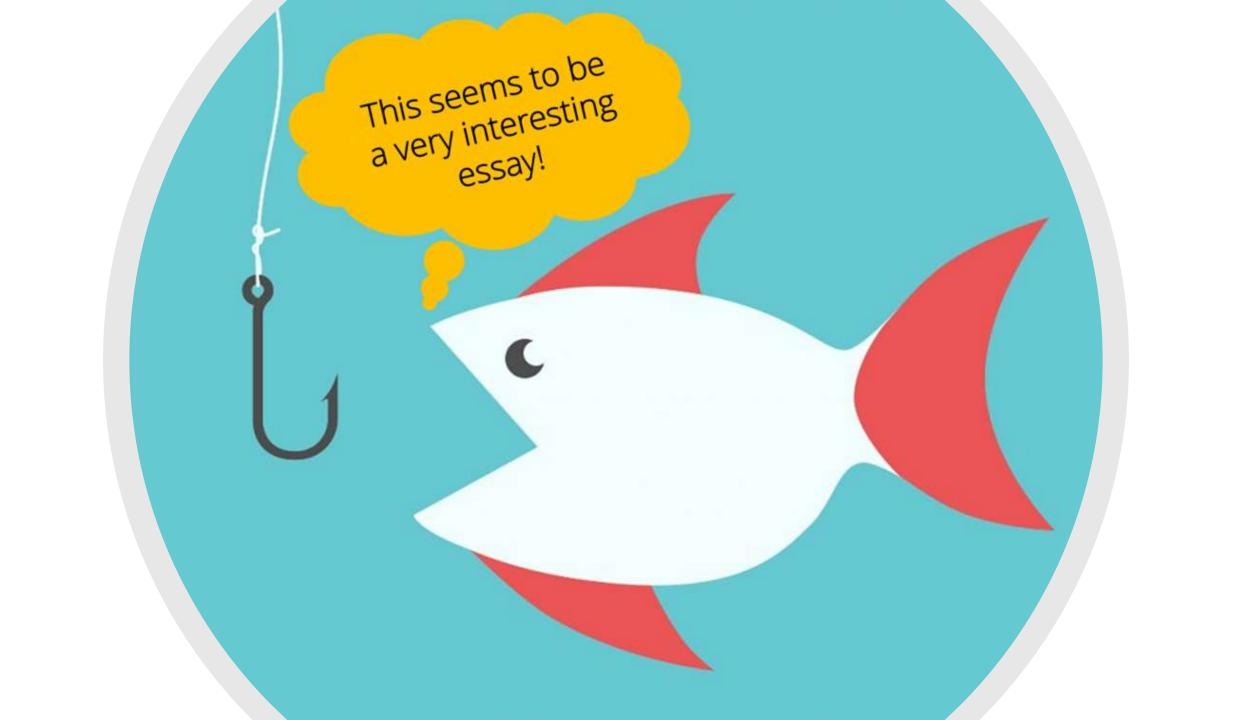
My name is Garamond and I always look



Text Text Text 1S your enemy

Let your slides **breathe**. It lets your audience **listen** to you.

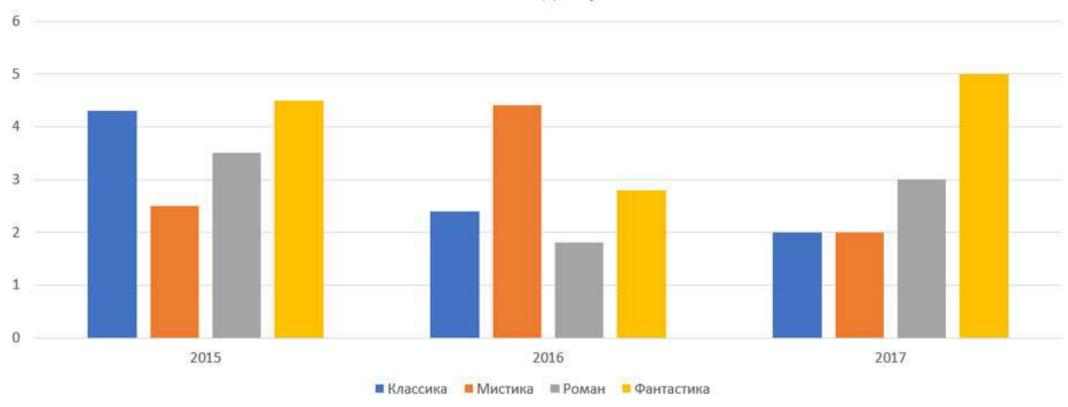
Images saymore than a 1000 words





Inforaphics are great

Столбчатая диаграмма














Don't forget!





Prepare your *technical* resources

Prepare your technical resources



Prepare your technical resources







Get dressed for the occasion



Prepare Short talks



Create an experience



Don't rely just on your words

Add video elements





Monitor the chat





Модераторы

(подпроект «Научно-исследовательская деятельность на иностранных языках»)

Акулинива Д.А. (учитель МБОУ СОШ №46 с УИОП) Заманова Г.Ф. (учитель МБОУ СОШ №46 с УИОП) Лапай В.В. (учитель МБОУ СОШ №46 с УИОП)

12.02.2021

Директор МБОУ СОШЛЬ46 с УИОП





https://forms.gle/nQ a882eeDXVsC4DA8

References

https://techooid.com/research-paper-presentation

https://www.slideshare.net/damonn ofar/8-tips-for-slideshare

https://business.tutsplus.com/ru/tut orials/getting-started-with-google-slides--cms-21359